







# mini tank

### **CONDENSATE REMOVAL PUMP**

The new and improved Mini Tank pump can be wall mounted, floor mounted, in-pan or suspended on M8 / M10 rod. Using piston technology this is a compact, powerful and multi functional tank pump.



35L/h max. flow

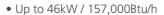


15m max. rec. head (flow rate 10L/h)



- Four ways to install
- Compact & discreet
- Can be located in drain pan
- Easy maintenance



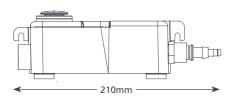


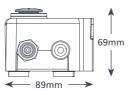


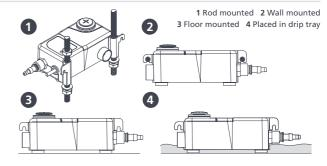
✓ Perfect for... Installation versatility







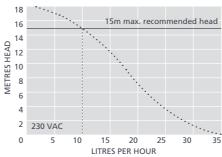


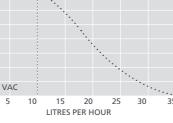


MINI TANK SPECIFICATIONS	
Max. flow	35L/h @ 0 head
Max. rec. head	15m
Tank capacity	0.24L
Sound level@1m	35dB(A)
Power supply	230 VAC, 0.1A, 16W, 50/60Hz
Rated	Non continuous
Class	II appliance $\Box$
Max. unit output	46kW / 157,000Btu/h
Max. water temp	40°C / 104°F
Inlets	x2 22mm, 12mm & 27mm
Outlets	6mm & 10mm
IP Protection	IP65
Safety switch	3.0A Normally closed
Thermal protection	✓
Fully potted	✓

n/a

Self priming





### MINI TANK OPTIONS

Mini Tank

#### SUGGESTED XTRA ACCESSORIES Description Part No. Tank pump connector FP2011 16mm-21mm Tube To Soil Stack FP2038 Adaptor Vinyl Tube Braided AX5110 1/4" (6mm)



For more installation accessories take a look at our Aspen Xtra range

## **IN THE BOX**

Mini Tank pump (including hard wired 1.5m power cable) • x2 Rubber adaptors (21.5mm & 31mm) • Anti siphon device • Fixing kit • Install manual