

Introducing the Inta-Mag Pro Magnetic System Hub, comprising of a magnetic filter, dirt separator, manual and automatic de-airating function, and chemical dosing point. Proving to be the perfect all-in-one solution for plant room installations where space is paramount, and there is a critical requirement to keep heating systems clean and working as efficient as possible. The Inta-Mag Pro also gives the option for a separate "accessory pack' to be purchased which comprises of the inlet isolation lever ball valves and stainless steel dosing pot for the addition of system chemicals and inhibitors.

Features

- **Accessory Pack Also Available Comprising of Inlet Isolation Lever Ball Valves & Stainless Steel Dosing Pot
- Manual and Automatic Air Venting
- Various Inlet Connection Sizes Ranging from ½" 2"
- Multiple Inlet Configurations To Suit Many Installations
- Self-closing Filter Basket for Easy Debris Removal
- Quick and Efficient Servicing Schedule
- *Insulation Jacket Available
- Magnetic Filtration for the Removal of Ferrous Materials
- Removable Filtration Basket with a 100 micron Mesh for the Removal of Fine Lighter Particles

Product Range

Description

•	
Mag Pr	o ½"
Mag Pr	o 3/4"
Mag Pr	o 1″
Mag Pr	o 11/4"
Mag Pr	o 1½"
Mag Pr	·o 2″


Accessory Packs


Description

Mag Pro ½" Accessory Pack
Mag Pro ¾" Accessory Pack
Mag Pro 1" Accessory Pack
Mag Pro 11/4" Accessory Pack
Mag Pro 1½" Accessory Pack
Mag Pro 2" Accessory Pack



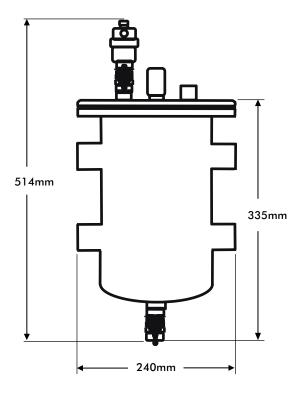
Accessory Pack: 2 X Inlet Isolation Valves & Dosing Pot



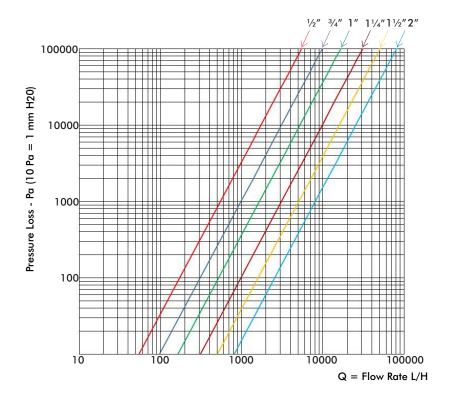


Multiple Inlet Configurations

Dimensions



Pressure Drop Graph



Connection	Kv [m³/h]
1/2"	5,50
3/4"	9,87
1"	16,59
1″1/4	31,10
1″1/2	50,60
2"	81,00